An Analysis of Rice Farmers' Behavior in Response to Climate Change in the Mekong Delta of Vietnam: A Theory of Planned Behavior

Thanh Tam Ho Koji Shimada

Abstract

This paper aims to investigate farmers' intention and behavior in response to climate change associated with salinity intrusion and drought in the Mekong Delta of Vietnam. The cross-section data were obtained from in-depth interviews with 361 rice farmers in the Mekong Delta, Vietnam. Structural equation modeling was employed to explore the relationship among the constructs in the theory of planned behavior which deals with individual intention and their behavior. The results indicate that rice farmers in the delta are more likely to intend to respond when they have a higher perception of climate change adaptation. Perceived behavioral control, subjective norm, and trust in public adaptation are also found to significantly influence farmers' intention to perform climate change adaptation. Furthermore, the results show that not only the intention but also subjective norm significantly and directly motivate their behavior in response to climate change while those factors driving intention except for perceived behavioral control indirectly influence their behavior in response to climate change.

Key words: adaptive intention, behavior, climate change, Vietnamese rice farmers, structural equation modeling, theory of planned behavior

Table of Contents

Abstract

- 1. Introduction
- 2. Theory of planned behavior
- 3. Materials and methods

3.1. Study site and data collection

3.2. Structural equation modeling

- 4. Results and discussion
- 5. Conclusion and policy implications

References

1. Introduction

Climate change is defined as long-term (decades or longer) continuous changes (IPCC, 2001). It has been caused by global warming which is exacerbated by the greenhouse effect and has been recently exacerbated by human activities. Climate change accelerates the problems of change in temperature and precipitation, sea-level rise, as well as the frequency and severity of extreme weather events which have serious impacts on natural and human systems.

立命館食科学研究 第3号

Vietnam is predicted to be one of the most vulnerable regions to climate change and sea-level rise in the world (Yusuf and Francisco, 2010). Climate variability concerning water scarcity from salinity intrusion and drought that not only jeopardize agricultural production but also destabilize rural livelihoods in most regions, especially in the Mekong Delta.

Climate change adaptation in agriculture is recognized as an essential response to reduce vulnerability to the adverse impacts of climate change, maintain rural livelihood in poor communities, and ensure the food security (Bryan et al., 2013). It is also recognized as an emergent response which can enhance the resilience of individuals and systems to climate change. According to IPCC (2014), adaptation is defined as adjustments in both natural systems and human behaviors in response to climate vulnerability for moderating adverse impacts or improving beneficial opportunities. Adaptation are undertaken throughout society from individuals, public, regional, national, and global settings. Adaptation conducted by public agencies are usually conscious or planned adaptation while those conducted by private individuals or community may be autonomous. In this study, we focus on the adaptation at individual level to explore the process of their intention and behavior in response to climate change.

The climate change adaptation among individual is considered an inherently social process that is constructed by socio-cultural characteristics of social systems to adjust natural systems and human behaviors (Wolf, 2011). Adaptation can be motivated not only by climate change risks but also by many factors involving protection of economic well-being or improvement of safety to meet their own individual or collective purposes. According to Adger et al. (2006), intentional adaptation was described as responses that are triggered by climate change and occur naturally without public interventions. Nevertheless, other adaptation can occur as a result of other nonclimate related social or economic changes. Those unintentional adaptation may be not primarily motivated by climate change but rather than by social or economic benefits (Ho and Ubukata, 2018).

Considerable research is reported that farmers' adaptation responses to climate change can be affected by socioeconomic factors and access to resources (Below et al., 2010; Below et al., 2012; Bryan et al., 2009; Deressa et al., 2009; Hassan and Nhemachena, 2008; Thomas et al., 2007). Especially, the role of perception in adaptation to climate change has been highlighted (Deressa et al., 2011; Mertz et al., 2009). Nevertheless, there is a very little study to address the role of social and psychological factors in adaptation, especially in Vietnam. Research on adaptive intention among rice farmers in the Mekong Delta from Dang et al. (2014) reported that risk perception of climate change, adaptation assessment, maladaptation, subjective norms, and disincentives significantly influence farmers' intention to adapt to climate change using the protection motivation theory. Therefore, this study attempts to confirm the role of psychological factors in not only the intention but also individual behavior in response to climate change associated with salinity intrusion and drought in the Mekong Delta of Vietnam based on the theory of planned behavior.

2. Theory of planned behavior

Researchers have widely applied the Theory of Reasoned Action (TRA) (Ajzen and Fishbein, 1980) and the Theory of Planned Behavior (TPB) (Ajzen, 1991) to explain human behavior dealing with the psychological processes involved. The TRA proposed that an individual's behavioral intention, which depends on their attitude towards the behavior and subjective norm, is the key role in driving the actual behavior. The TPB as an extension of the TRA incorporates all the above constructs but includes the factor of perceived behavioral control to explain the combined effect on an individual's intention and behavior. There are five core constructs in the TPB: attitude toward behavior, subjective norm, perceived behavioral control, intention, and behavior (Figure 1).

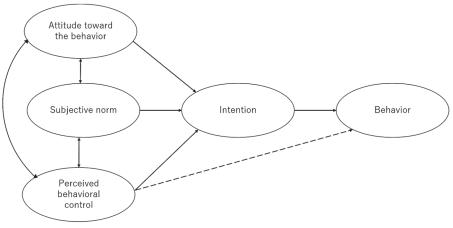


Figure 1 Theory of planned behavior

First, according to the TPB, attitudes serve as a key determinant of behavioral intentions. In this study, attitudes toward a behavior are considered as the degree of the individual to evaluate or perceive risks of climate change or coping strategies. The importance of these two cognitive factors involving perceived risks of climate change and perceived effectiveness of climate change adaptation has been demonstrated in interpreting intention (Dang et al., 2014) and behavior to climate change risks to four dimensions of crop production, water resource, livelihood, and food security. Rice farmers were asked to what extent they perceived the severity to which climate change can affect each dimension, based on a five-point Likert scale. Therefore, this study hypothesizes the following:

H1. Perception of climate change positively influences adaptive intention

Additionally, perception of climate change adaptation was measured by the perceived effectiveness of four groups of climate change adaptations including crop management, water management, income diversification, and soil conservation. Farmers were asked to evaluate the effectiveness of each group, based on a five-point Likert scale. These private adaptations were initially implemented from literature (Bryan et al., 2013; Deressa et al., 2009; Dang et al., 2014) and then were adjusted and finalized by information from key informants and pre-test with ten farmers in the Mekong Delta. In this context, this study hypothesizes the following:

H2. Perception of climate change adaptation positively influences adaptive intention

Second, individual behavior or motivation is not only influenced by their physical benefit but also subjective norms and status. Subjective norm refers to how people perceive the social pressures from important referents for the individual concerned (i.e., relatives, friends, neighbors, and significant others) that he or she should or should not perform the behavior (Ajzen, 1991). Subjective norm has been recognized as a significant determinant of adaptive intention to climate change among rice farmers in the Mekong Delta of Vietnam (Dang et al., 2014). In this study, the subjective norm was measured by four factors based on a five-point Likert scale (based on a literature review of Dang et al. (2014)). Those factors were: "I believe that my friends, relatives, and neighbors want me to conduct adaptation strategy"; "I should conduct adaptation strategy because my friends, relatives, and neighbors do that"; "I must conduct adaptation strategy because my friends, relatives, and neighbors do that"; "I must conduct adaptation strategy because my friends, relatives, and neighbors do that"; do that (2018) reported that a weak correlation between local climate change perceptions and individual behavior to perform their actual adaptation due to some gaps between their knowledge and actions (i.e., psychological factors) as well as other social effects (i.e., subjective norm). Therefore, this study hypothesizes the

following:

H3. Subjective norm positively influences adaptive intention

H4. Subjective norm positively motivates behavior

Third, perceived behavioral control is associated with an individual's perception of how difficulty in behavioral intention and performance of interest (Ajzen, 1991). According to the TPB, perceived behavioral control, together with behavioral intention, can be used directly to predict individual behavior. The research from Bandura and his associates (Bandura et al., 1977, Bandura et al., 1980) showed that people's behavior is strongly influenced by their confidence in their ability to perform it (i.e., by perceived behavioral control). In this study, perceived behavioral control was measured by asking farmers to rate the ease of performing each group of adaptation, based on a five-point Likert scale. Therefore, this study hypothesizes the following:

H5. Perceived behavioral control positively influences adaptive intention

H6. Perceived behavioral control positively motivates behavior.

Fourth, the intention is considered as the motivation factor that drives the behavior. An individual intention was measured by asking farmers to what extent they intended to conduct each adaptation group based on a fivepoint Likert scale. The four main groups of crop management, income diversification, water management, and soil conservation represented all nine climate change adaptations in the study sites. In this context, this study hypothesizes the following:

H7. Adaptive intention positively motivates behavior.

On the other hand, trust has been defined as "a state of perceived vulnerability or risk that is derived from individual uncertainty regarding the motives, intentions, and potential actions of others on whom they depend" (Kramer, 1999). Cologna and Siegrist (2020) reported that trust in environmental groups and scientists are the measures that most strongly correlate with climate-friendly behaviors, while trust in institutions and other measures are only weakly associated with the analyzed behaviors. In this study, trust in public adaptation is measured by asking farmers to rate what extent they agreed with corresponding statements based on a five-point Likert scale: "Local government and institutions know what they have to do with climate change"; "Public adaptation strategies are well in advance implemented"; and "Public adaptation strategies are significantly effective". Therefore, this study hypothesizes the following:

H8. Trust in public adaptation positively influences adaptive intention.

Finally, the behavior was measured as a dummy variable with 1 denoting the actual performance of one or a combination of climate change responses regarding each group and 0 denoting the performance of no response.

In this study, there are seven constructs in the whole model: perception of climate change, perception of climate change adaptation, perceived behavioral control, subjective norm, trust in public adaptation, intention, and behavior. Those constructs are measures by a total of 27 observed factors (Table 1).

	Table 1 Description of all factors in the	model
Factor	Description	Measurement
Perceptio	n of climate change	
PE1	Crop production	Measure how farmers perceived the
PE2	Water resource	adverse impacts of climate change
PE3	Livelihood	on each dimension based on five-
PE4	Food security	point Likert scale from 1 (strongly
		disagree) to 5 (strongly agree)
Perceptio	n of climate change adaptation	
AA1	Crop management	Measure how farmers perceived
AA2	Water management	efficacy to each group of adaptation,
AA3	Income diversification	the scale ranges from 1 (ineffective)
AA4	Soil conservation	to 5 (effective)
Trust in I	public adaptation	
TR1	"Local government and institutions know what they have to do	Measure based on five-point Likert
	with climate change"	scale from 1 (strongly disagree) to
TR2	"Public adaptation strategies are well in advance implemented"	5 (strongly agree)
TR3	"Public adaptation strategies are significantly effective"	
Perceived	behavioral control	
PBC1	Crop management	Measure the ease or difficulty of
PBC2	Water management	performing each adaptation group,
PBC3	Income diversification	the scale ranges from 1 (very
PBC4	Soil conservation	difficult) to 5 (very easy)
Subjective	e norm	
N1	"I believe that my friends, relatives, and neighbors want me to	Measure based on five-point Likert
	conduct adaptation strategy"	scale from 1 (strongly disagree) to
N2	"I should conduct adaptation strategy because my friends,	5 (strongly agree)
	relatives, and neighbors want me to do that"	
N3	"I should conduct adaptation strategy because my friends,	
	relatives, and neighbors do that"	
N4	"I must conduct adaptation strategy because my friends,	
	relatives, and neighbors do that"	
Intention		
I1	Crop management	To what extent the adaptive
I2	Water management	intention, the scale ranges from 1
13	Income diversification	(not at all) to 5 (very large extent)
I4	Soil conservation	
Behavior		
B1	Crop management	To actual performance of climate
B2	Water management	change adaptation, 1 (adapting)
B3	Income diversification	and 0 (not adapting)
B4	Soil conservation	

Table 1	Description	of all	factors	in the	model

Regarding the sample demographics, approximately 48.5 percent of local farmers had elementary school degree or lower, 37.6 percent had a junior high school, 12.5 percent had a high school, and 1.4 percent had college or university degree. Over 31.9 percent of local farmers were aged 50-60 years old and the next largest age groups were 40-50 years old (26.3 percent) and over 60 years old (26.3 percent), followed by 30-40 years old (14.7 percent) and below 30 years old (0.8 percent). In terms of experience in rice farming, the majority of farmers had 30-40 years (28.5 percent) and 20-30 years (28.3 percent), followed by groups of farmers had below 20 years (21.3 percent), 40-50 years (18.6 percent), and over 50 years (3.3 percent). Regarding the farm characteristics, the majority of farmers had a small scale of rice farming with the total farm size at and less than 1ha (67.9 percent), followed by the total farm size of 1-3ha (21 percent), the total farm size of over 3ha (11.1 percent). In terms of access to water sources, approximately 45.7 percent of farmers had their paddy field located at a short distance to the main river or main irrigation system; followed by farmers had their paddy field located at a medium distance which is defined as far from the main rivers or main irrigation systems, but relatively close to the secondary irrigation canals (43.8 percent); and farmers had their paddy field located at a long distance which is defined as far from the main rivers or main irrigation systems (10.5 percent).

3. Materials and methods

3.1. Study site and data collection

The study was carried out in the Mekong Delta, the major agricultural region of Vietnam. The delta has been reported as a significantly vulnerable region to climate change. Meteorological records from the Institute of Meteorology, Hydrology, and Environment (IMHEN, 2015) confirmed an average temperature rise of 0.5°C for 1955-2005 across Vietnam. Moreover, the problem of salinity intrusion, which is exacerbated by the rise of sea level and reduction of water flow caused by dam constructions both upstream and the lower on the Mekong River, has also increased in the delta. The 2006 serious salinity intrusion caused a remarkable reduction in total rice production in most regions of the delta (from 19.30 in 2005 to 18.23 million tons in 2006) (Figure 2).

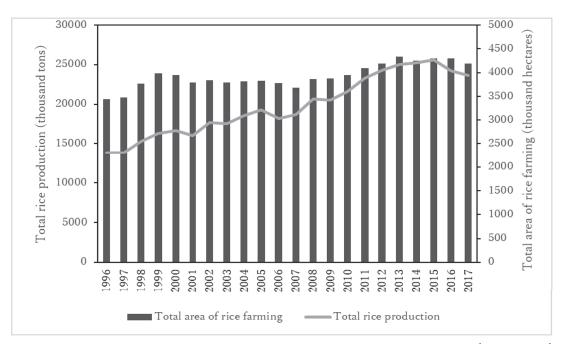


Figure 2 Rice production in the Mekong Delta of Vietnam during 1996-2017 (GSO, 2018)

According to the Mekong River Delta Climate Change Forum Report (2009), saltwater has continuously intruded further inland and adversely affected rice farming. Consequently, the total rice production slightly declined in 2009 (from 20.67 in 2008 to 20.52 million tons in 2009). In recent years, severe salinity intrusion and extreme drought have occurred and dramatically affected rice production, especially in 2016 and 2017 (decreased from 25.60 in 2015 to 24.23 in 2016 and continuously to 23.63 million tons in 2017).

To cope with climate change associated with salinity intrusion and drought, local rice farmers have employed a variety of climate change adaptations, which are categorized into four main groups: crop improvement practices (i.e., changing sowing or harvesting date, reducing the number of crop plantings, changing fertilizer and chemical use, changing rice varieties, diversifying crop), water management (i.e., changing irrigation schedule), income diversification (i.e., switching from rice farming to aquaculture, livestock, or off-farm activities partially or totally), and soil conservation (i.e., soil preparation, reducing the area of rice farming). More specifically, some practices related to diversifying farming systems including a combination of horticulture, annual and perennial trees with livestock, improving crop varieties (i.e. salinity or drought-tolerant varieties), integrating shrimp-rice farming have been introduced by local government and institutions, especially in Ben Tre and Tra Vinh provinces to cope with climate change issues, especially salinity intrusion and drought. Furthermore, the local government also provided a schedule of irrigation and sowing to rice farms to reduce risks of salinity intrusion and drought, especially in Long An province.

Thirteen provinces of the delta have been categorized into four groups of high, moderate, low, and lowest levels of vulnerability to climate change. The lowest vulnerability level in An Giang and Dong Thap provinces are not subjective to projected sea-level rise (Thuy and Anh, 2015). Therefore, the study aimed at choosing from the rest of the three groups. Long An, Ben Tre, and Tra Vinh province were randomly chosen from each of three groups of low, moderate, and high levels, respectively. Ben Tre province has a moderate vulnerability to climate change and is located near the coastal region, where water sources are often intruded upon by saline water, while Long An province has a low vulnerability to climate change and is located further inland, where water sources are only slightly affected by salinity intrusion. Tra Vinh province has a high vulnerability to climate change and is located in the coastal region where salinity intrusion becomes serious. In each province, two districts were randomly selected. Then two communes were continuously picked up from each district. The cross-sectional data of 361 households via face-to-face interviews with the structured questionnaire were collected through a field survey in February 2018.

3.2. Structural equation modeling

This study used structural equation modeling (SEM) to examine the interrelationship among constructs in the conceptual model. Structural equation models are a family of multivariate statistical models that allow the analyst to estimate the effect and relationships between multiple variables. It can be considered as a combination of factor analysis and path analysis.

First, the confirmatory factor analysis (CFA) was used to assess whether all indicator factors appropriately reflect their underlying constructs and whether the measurement model is valid. To check the measurement model validity, two criteria are required including construct validity and some indicators of Goodness-of-fit (GOF). For construct validity, standardized factor loadings and internal consistencies (i.e., Cronbach's alpha) greater than 0.7 (in some cases 0.5 for standardized factor loadings) are considered as good reliability (Fornell and Larcker 1981, Hair et al. 2006). Regarding GOF, some indices are commonly used namely the root-mean-squared error of approximation (RMSEA), comparative fit index (CFI), Chi-square (χ^2), and normed Chi-square (χ^2 /df). RMSEA is a measure of the average of the residual variance and covariance; good models have RMSEA

values that are at or less than 0.08. CFI is an index that falls between 0 and 1, with values greater than 0.90 considered to be indicators of good fitting models. Its value from 0.8 to 0.9 is considered marginal levels (Hair et al., 1998). An acceptable normed Chi-square is equal to or less than 3.

Then, the SEM was used to investigate the relationships among the latent constructs and determine whether the model provides an acceptable fit to the data. Together with the same fit indices as in CFA, the structural equation fit (R^2) , the direct, indirect, and total effects were also obtained in SEM. The structural model and hypotheses are tested by examining the standardized path coefficients. The explained variance in the dependent constructs $(R^2 values)$ is assessed as an indication of the overall predictive power of the model.

4. Results and discussion

The overall quality of the measurement model was assessed using CFA to validate the seven model constructs. The goodness-of-fit for the measurement model was testing using several fit indices. The Chi-square $\chi^2 = 768.927$, df = 303, p = 0.000, CFI = 0.7886, RMSEA = 0.0654, and normed $\chi^2 = 2.538$ generally indicate an acceptable fit.

The results shown in Table 2 include the standardized factor loadings and Cronbach's alpha for evaluating the construct validity of the measurement model by CFA. According to Hair et al. (2010), the standardized factor loadings represent the association between the observed indicators and their constructs. That factors loadings should be at least 0.5 and statistically significant. In our model, all standardized factor loadings are statistically revealing that the indicators significantly and effectively reflect each underlying construct. Most standardized factor loadings are above 0.5, except for some values at marginal levels (Table 2).

On the other side, Cronbach's alpha is a measure of internal consistency, that is, how closely related a set of items are as a group. A Cronbach's alpha value of greater than 0.5 is acceptable, but lower than 0.35 must be rejected (Hair et al. 2006). In our model, the values of Cronbach's alpha for two constructs are higher than 0.7 including trust in public adaptation (0.89) and subjective norm (0.79) while the other five constructs are between 0.6 and 0.7 including the perception of climate change (0.67), perception of climate change adaptation (0.60), perceived behavioral control (0.69), adaptation intention (0.68), and behavior (0.63) (Table 2). The results show that all seven constructs express good internal consistency. Thus, these results suggest an acceptable reliability of the measurement model.

Table 3 reveals significant and positive correlations between adaptive intention and perception of climate change, perception of climate change adaptation, trust in public adaptation, perceived behavioral control, and subjective norm. Furthermore, a significant and positive correlation between behavior and intention, subjective norm, and perception of climate change adaptation. Perception of climate change is positively correlated with perceived behavioral control. Perception of climate change adaptation is positively correlated with trust in public adaptation, perceived behavioral control, and subjective norm. Finally, trust in public adaptation is correlated with subjective norm.

	Perception of	Perception of	Trust in public	Perceived	Subjective		
	climate change	CC response	adaptation	behavioral control	norm	Intention	Behavior
PE1	0.5682ª						
PE2	0.5112***						
PE3	0.9043***						
PE4	0.4043***						
AA1		0.6098 ^a					
AA2		0.5504***					
AA3		0.5215***					
AA4		0.4192***					
TR1			0.7529 ª				
TR2			0.8752***				
TR3			0.9446***				
PBC1				0.4709 ^a			
PBC2				0.8766***			
PBC3				0.6247***			
PBC4				0.4067***			
N1					0.8728 a		
N2					0.8984***		
N3					0.4986***		
N4					0.5234***		
I1						0.6022 ª	
I2						0.7476***	
I3						0.5098***	
I4						0.4029***	
B1							0.5388 ª
B2							0.5614***
B3							0.6381***
B4							0.4488***
Cronbach's							
Alpha	0.6699	0.5978	0.8909	0.6872	0.7892	0.6779	0.6298

able 2 Standardized factor loadings and Cronbach's Alph	ha
---	----

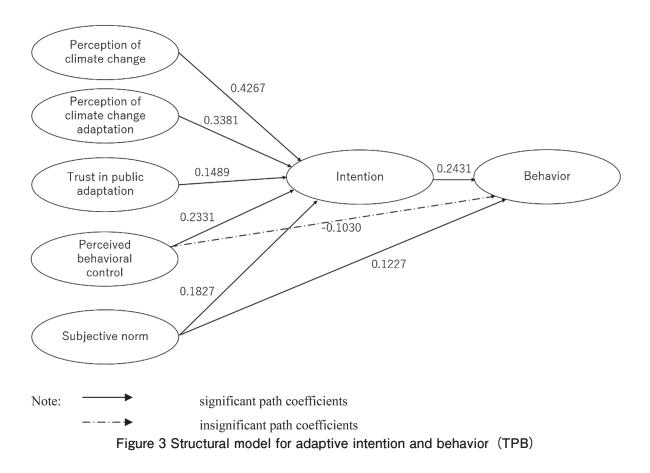
Note: *** significant at 1%. a means values were not calculated because factor loadings were set to 1.0 to control construct variance.

	Tabl	e 3 Correlation	for the mea	sured const	ructs		
	Perception of climate change	Perception of climate change adaptation	Trust in public adaptation	Perceived behavioral control	Subjective norm	Intention	Behavior
Perception of climate change	1						
Perception of climate change adaptation	0.0773	1					
Trust in public adaptation	0.0490	0.1289*	1				
Perceived behavioral control	0.1879**	0.3631***	-0.0239	1			
Subjective norm	0.0870	0.1323*	0.1724***	-0.0407	1		
Intention	0.4795***	0.3085***	0.1820***	0.2543***	0.2264***	1	
Behavior	0.0227	0.2891***	0.0164	-0.0753	0.1190*	0.2114***	1

Note: *, **, *** significant at 10%, 5%, and 1%.

立命館食科学研究 第3号

The results for the structural model confirm an acceptable fit with Chi-square $\chi^2 = 907.859$, df = 316, p = 0.000, CFI = 0.801, RMSEA = 0.07 (90% confidence interval for RMSEA from 0.065 to 0.078), normed $\chi^2 = 2.873$. Furthermore, the structural model includes the estimation of the path coefficients and the R² values, which indicate how well the data support the hypothesis model. Path coefficients (standardized loadings and significance) indicate the effects of the independent variables on the dependent variable. Meanwhile, R² values represent the amount of variance explained by the independent variables or the overall explanatory power of the model. Figure 3 shows the results of standardized path coefficients of the structural model.



The structural equation fit R² for the two targeted constructs: intention and behavior are 40.6% and 8.4%, respectively (Table 4). It means that over 40% variation of intention can be explained by significant factors such as the perception of climate change, perception of climate change adaptation, trust in public adaptation, perceived behavioral control, and subjective norm. Meanwhile, over 8% variation of behavior can be explained by two significant constructs: adaptive intention and subjective norm.

Table 4 Result of the structural equation model	(Standardized parameter estimates)
---	------------------------------------

Endogenous	Exogenous	variables	Endogenous				
variables		variables	equation fit				
	X ₁	X ₂	X ₃	X_4	X ₅	Y ₁	(R ²)
Y ₁	0.4267***	0.3381***	0.1489**	0.2331***	0.1827***	-	0.406
Y_2	-	-	-	-0.1030	0.1227*	0.2431***	0.084

Note: Y₁: Intention, Y₂: Behavior, X₁: Perception of climate change, X₂: Perception of climate change adaptation, X₃: Trust in public adaptation, X₄: Perceived behavioral control, X₅: Subjective norm. *, **, *** significant at 10%, 5%, and 1%.

The results shown in Table 5 demonstrated farmers' intention is directly and positively influenced by the perception of climate change (0.4267), perception of climate change adaptation (0.3381), and subjective norm (0.1827). That is consistent with the previous study of rice farmers in the Mekong Delta from Dang et al. (2014). Furthermore, the central construct of perceived behavioral control in the theory of planned behavior is found to be directly positive on motivating intention (0.2331). Adaptive intention is also directly affected by trust in public adaptation (0.1489). These results support *H1*, *H2*, *H3*, *H5*, and *H8*, respectively.

The results from the structural model also indicated that local rice farmers' behavior was directly affected by their intention (0.2431) and subjective norm (0.1227) but not perceived behavioral control. In detail, the total effects of the subjective norm (0.1671) are found to be significantly influencing behavior through a direct effect (0.1227) and an indirect effect via intention (0.2431*0.1489=0.0444). By contrast, the total effects of perceived behavioral control (-0.0463) are found to not affect behavior through a significant direct effect (-0.1030) and an insignificantly indirect effect via intention (0.2431*0.2331=0.0567). Thus, *H4* and *H7* are supported, but *H6* is not. On the other hand, behavior was indirectly affected by those factors driving intention except for perceived behavioral control (Table 5). More specifically, an individual behavior is indirectly affected by perception of climate change through intention (0.2431*0.4267=0.1037); perception of climate change adaptation through intention (0.2431*0.1489=0.0444); and trust in public adaptation through intention (0.2431*0.1489=0.0362).

	Direc	t effects	Indire	ct effects	Total effects		
	Intention	Behavior	Intention	Behavior	Intention	Behavior	
Perception of climate change	0.4267***	-	-	0.1037**	0.4267***	0.1037**	
Perception of climate change adaptation	0.3381***	-	-	0.0822**	0.3381***	0.0822**	
Trust in public adaptation	0.1489**	-	-	0.0362*	0.1489**	0.0362*	
Subjective norm	0.1827***	0.1227*	-	0.0444**	0.1827***	0.1671**	
Perceived behavioral control	0.2331***	- 0.1030	-	0.0567**	0.2331***	- 0.0463	
Intention	-	0.2431***	-	-	-	0.2431***	

Table 5 Total standardized effects in the structural model

Note: *, **, *** significant at 10%, 5%, and 1%.

In general, farmers are more likely to have an intention to cope with climate change and then perform their behavior when they perceive the higher risks of climate change. Intention also increases when farmers perceive greater effectiveness of climate change adaptation, and this can lead to an increase in their behavior in response to climate change. Farmers who have higher trust in public adaptation are more likely to have an intention and then a motivation to perform their behavior to cope with climate change. Furthermore, subjective norm is found to be important in instructing farmers' behavior due to its direct influence on adaptive intention and behavior. It means that whether people around them conduct climate change adaptations significantly influences farmers' intention and directly motivates their behavior. Finally, the central factor of perceived behavioral control in the theory of planned behavior is found to be positively significant in driving farmers' intention but insignificant in motivating their behavior. Therefore, the TPB could be considered as a useful framework to investigate farmers' intentions and behavior in response to climate change.

Discussion

Perceptions of climate change and climate change adaptation are found to play crucial roles in intention and indirectly in behavior. On the other hand, perceptions of climate change impacts and perceptions of the effectiveness of climate change adaptation significantly depend on both informal and formal information (Ho, 2020). Therefore, it is essential to ensure the trustworthiness and timeliness of the information on both climate change adaptations through public media (i.e., television, radio), social networks based on formal networks or vertical linkages between local governments and farmers, and institutions (i.e., agricultural extension services) as well as informal networks or horizontal interactions (via friends, neighboring, or relatives). Regarding agricultural extension services, interviewed people (43 farmers) acknowledged some barriers to implement their adaptation including lack of technical extensions related to climate change and adaptive practices as well as information about those extensions or training in their communities. Also, lack of technology innovations (37 farmers), market access (i.e., they found no different price between improved and traditional rice varieties, or difficulty to sale their improved rice varieties to the middlemen (or wholesaler) who typically buys goods from farmers and resells them to a retailer/manufacturer within a traditional distribution channel) (29 farmers), lack of human capital in providing technological advice (21 farmers), are mentioned as following barriers to farmers' adaptive behavior.

Given the strong effect of subjective norm in motivating both adaptive intention and behavior in response to climate change, policymakers from local government and institutions should focus on promoting the benefits and accessibility of climate change adaptations to local community as well as encouraging collective action which can enhance cooperative behavior based in part on subjective norm (Ostrom, 2000).

Furthermore, to enhance the farmers' trust in public adaptation, the government not only needs to take the responsibility to introduce a variety of effective adaptation strategies suitable for specific institutional and cultural contexts but also needs to improve public infrastructures (i.e. salinity-control sluice gateway, irrigation canal system).

5. Conclusion and policy implications

This study attempted to investigate influencing factors motivating rice farmers' intention and behavior in response to climate change associated with salinity intrusion and drought in the Mekong Delta of Vietnam. Adaptive behavior is an emerging action in coping with climate change, and the findings have addressed the decision-making processes of farmers as well as psychological factors that influence their behavior.

The results from the structural equation model built on the TPB support that the perception of climate change, perception of climate change adaptation, perceived behavioral control, subjective norm, and trust in public adaptation play a mediating role in farmers' adaptive intention. Additionally, the findings of the study confirm that behavior in response to climate change is directly motivated by intention and subjective norm and indirectly influenced by those factors driving intention except for perceived behavioral control (i.e., perception of climate change adaptation, trust in public adaptation). It means that the central factor of perceived behavioral control in the theory of planned behavior has a positive significance on motivating intention but insignificance on behavior.

Policies to promote farmers' behavior in response to climate change should emphasize the role of their intention. Since information plays a crucial role in shaping farmers' perceptions of climate change and climate change adaptation and then indirectly influence their intention and behavior, it is necessary to ensure the validity and credibility of information through social networks and agricultural extension services. Especially, agricultural extension services should be more useful (i.e., supporting farmers with technical knowledge associated with adaptation practices) and easily accessible for local farmers. Human capital at local government and institutions in providing technological advice should be also considered for enhancing the role of extension services. Additionally, policymakers from local government and institutions should promote the benefits and accessibility of climate change adaptations to local community as well as encourage collective action. Moreover, it is necessary for the government not only to take the responsibility to introduce a variety of effective adaptation strategies suitable for specific institutional and cultural contexts, and economic incentives but also to improve public infrastructures.

The TPB demonstrated that some of the central concepts in the social and behavior sciences involving attitudes toward the behavior, subjective norm, and perceived behavioral control are useful to predict intention and behaviour. However, the study did not examine the role of past behavior in predicting either intention or behavior. Therefore, future research should incorporate additional relevant constructs to find out the climate change adaptation mechanism.

Conflict of interest: The authors declare no conflict of interest.

References

Adger, W. N., Arnell, N. W., and Tompkins, E. L. (2005). Successful adaptation to climate change across scales. Global Environmental Change, Vol.15, 77-86.

- Adger, W. N., Dessai, S., Goulden, M., Hulme, M., Lorenzoni, I., Nelson, D., Naess, L., Wolf, J., and Wreford, A. (2009). Are there social limits to adaptation to climate change? *Climatic Change*, Vol. 93, No. 3–4, 335–354.
- Ajzen, I. and Fishbein, M. (1980). Understanding attitudes and predicting social behavior. Englewood Cliffs, NJ: Prentice-Hall.
- Ajzen, I. (1991). Theories of Cognitive Self-Regulation The theory of planned behavior. Organizational Behavior and Human Decision Processes, Vol. 50, 179-211.
- Bandura, A., Adams, N.E., and Beyer, J. (1977). Cognitive processes mediating behavioral change. *Journal of Personality and Social Psychology*, Vol. 35, 125–139.
- Bandura, A., Adams, N.E., Hardy, A.B., and Howells, G.N. (1980). Tests of the generality of self-efficacy theory. *Cognitive Therapy and Research*, Vol. 4, 39-66.
- Below, T., Artner, A., Siebert, R., and Sieber, S. (2010). Micro-level practices to adapt to climate change for African small-scale farmers. *International Food Policy Research Institute (IFPRI) Discussion Paper 00953.*
- Below, B. T., Mutabazi, K. D., Kirschke, D., Franke, C., Sieber, S., Siebert, R., and Tscherning, K. (2012). Can farmers' adaptation to climate change be explained by socio-economic household-level variables? *Global Environmental Change*, Vol. 22, No. 1, 223–235.
- Bryan, E., Deressa, T., Gbetibouo, G., and Ringler, C. (2009). Adaptation to climate change in Ethiopia and South Africa: Options and constraints. *Environmental Science & Policy*, Vol. 12, No. 4, 413–426.
- Bryan, E., Ringler, C., Okoba, B., Roncoli, C., Silvestri, S., and Herrero, M. (2013). Adapting agriculture to climate change in Kenya: Household strategies and determinants. *Journal of Environmental Management*, Vol. 114, 26-35.
- Cologna, V. and Siegrist, M. (2020). The role of trust for climate change mitigation and adaptation behavior: A meta-analysis. *Journal of Environmental Psychology*, Vol. 69, 101428.
- Dang, L. H., Li, E., Nuberg, I., and Bruwer, J. (2014). Understanding farmers' adaptation intention to climate change: A structural equation modelling study in the Mekong Delta, Vietnam. *Environmental Science and Policy*, Vol. 41, 11–22.
- Deressa, T. T., Hassan, R. M., Ringler, C., Alemu, T., and Yesuf, M. (2009). Determinants of farmers' choice of adaptation methods to climate change in the Nile Basin of Ethiopia. *Global Environmental Change*, Vol. 19, 248–255.
- Fornell, C., and David, F. L. (1981). Evaluating structural equation models with unobservable variables and measurement error. *Journal* of *Marketing Research*, 39–50.
- Grothmann, T. and Patt, A. (2005). Adaptive capacity and human cognition: The process of individual adaptation to climate change. *Global Environmental Change*, Vol. 15, 199-213.
- GSO, 2018. Social and Economic Situation in 2017. Vietnamese General Statistics Office. https://www.gso.gov.vn/default_

立命館食科学研究 第3号

en.aspx?tabid=622&ItemID=18670 (accessed 30 July 2019).

- Hassan R. and Nhemachena, C. (2008) Determinants of African farmers' strategies for adapting to climate change: multinomial choice analysis. *African Journal of Agricultural and Resource Economics*, Vol. 2, No. 1, 83–104.
- Hair, J.F.J., Anderson, R.E., Tatham, R.L., Black, W.C. (1998). Multivariate Data Analysis, fifth ed. Prentice Hall, Upper Saddle River, NJ.

Hair, J. F., William, C. B., Barry, J. B., Rolph, E. A., and Ronald, L. T. (2006). Multivariate data analysis. Vol. 6: Pearson Prentice Hall Upper Saddle River, NJ.

- Ho, T. T. and Ubukata, F. (2018). Climate change in Vietnam's Mekong Delta: Soc Trang rice farmers' perceptions and adaptations. Journal of Environmental Science for Sustainable Society, Vol. 8, 1–14.
- Ho, T. T. (2020). Economic analysis on climate change response and rice farmers' behavior in response to climate change. *Ritsumeikan* University Doctoral Disertation.
- Kramer, R. M. (1999). Trust and distrust in organizations: Emerging perspectives, enduring questions. Annual Review of Psychology, Vol. 50, 569–598.

IPCC (2001). IPCC Third Assessment Report: Impacts, Adaptation, and Vulnerability. The Intergovernmental Panel on Climate change.

IPCC (2014). IPCC Fifth Assessment Report: Climate Change 2014: Impacts, Adaptation, and Vulnerability. *The Intergovernmental Panel on Climate Change*.

IMHEN (2015). Report on temperature in Vietnam. Institute of Meteorology, Hydrology, and Environment, Vietnam.

- Mekong River Delta Climate Change (MDCC) Forum Report (2009). International Center for Environmental Management (ICEM).
- Mertz, O., Mbow, C., and Reenberg, A. (2009). Farmers' perceptions of climate change and agricultural adaptation strategies in rural Sahel. *Environmental Management*, Vol. 43, 804–816.

Ostrom, E. (2000). Collective action and the evolution of social norms. The Journal of Economic Perspectives, Vol. 14, No. 3, 137-158.

Thomas, D. S. G., Twyman, C., Osbahr, H., and Hewitson, B. (2007). Adaptation to climate change and variability: farmer responses to intra-seasonal precipitation trends in South Africa. *Climatic Change*, Vol. 83, No. 3, 301–322.

- Thuy, N. N. and Anh, H. H. (2015). Vulnerability of Rice Production in Mekong River Delta under Impacts from Floods, Salinity and Climate Change. *International Journal on Advanced Science Engineering Information Technology*, Vol. 5, 272.
- Wolf, J. (2011). Climate Change Adaptation as a Social Process. In: Ford, J. D. and Berrand-Ford, L. (eds.) Climate Change Adaptation in Developed Nations. Springer Netherlands.
- Yusuf, A.A. and Francisco, H (2010). Climate Change Vulnerability Mapping in Southeast Asia. *Economy and Environment Program for Southeast Asia* (EEPSEA): Laguna, Philippines.

(ホ タン タム Senior Researcher, Ritsumeikan Global Innovation Research Organization (R-GIRO), Ritsumeikan University, Japan.)

(しまだ こうじ Professor, Faculty of Economics, Ritsumeikan University, Japan.)